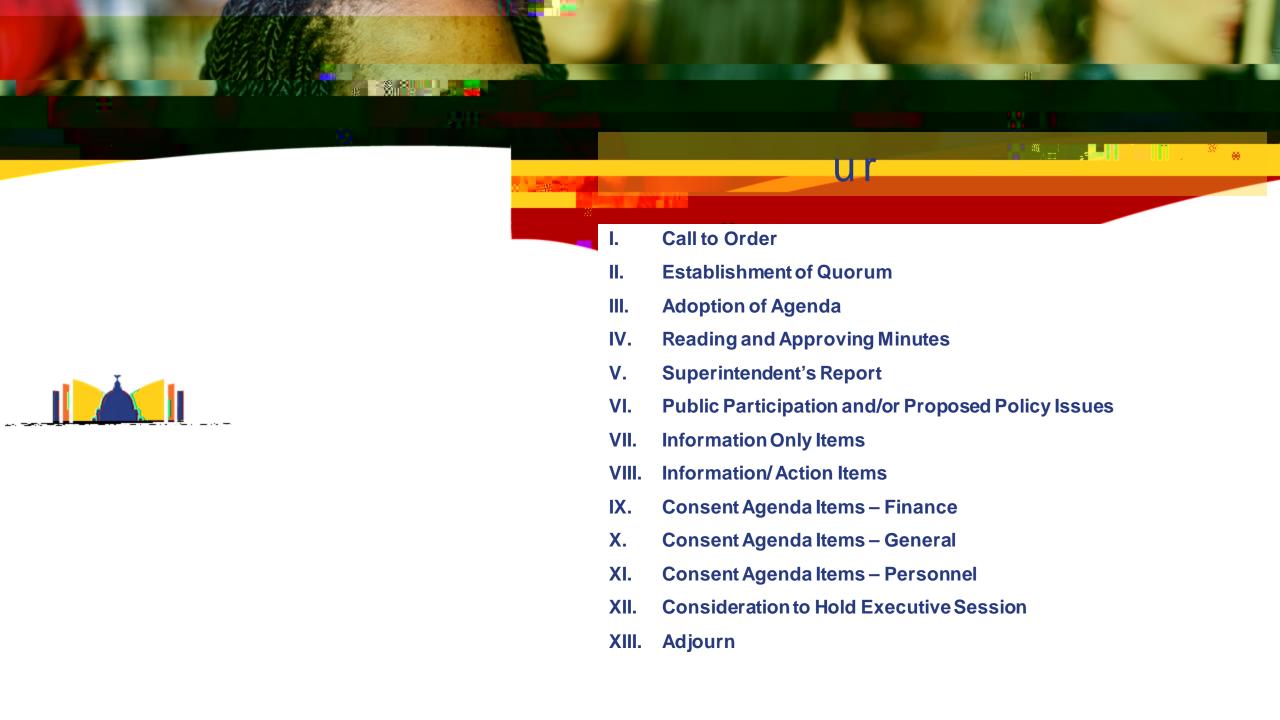



February 6, 2024 5:30 p.m.





```
Err L. r , E . .,
Su r t t
```



```
Err L. r , E . .,
Su r t t
```



```
Err L. r , E . .,
Su r t t
```



```
Err L. r , E . .,
Su r t t
```



```
Err L. r , E . .,
Su r t t
```



Chief of Staff



Strategic Plan Timeline 2024 2029

"A strategic plan serves as an essential foundation and roadmap for a district's improvement efforts" Insight Education Group

Thursday, February 21: Stakeholder Engagement Session I

Kirksey Middle School at 5:30 p.m.

- o Vision, Mission, Core Values, Commitments
- o Data (Milestones)
- Solicit input from Stakeholders on additional Components

Thursday, April 11: Stakeholder Engagement Session II

Kirksey Middle School at 5:30 p.m. (Tentative)

- o Report Stakeholder Feedback
- o Finalize Plan

May: Present the final Plan and prepare for the launch



Internal Engagement Sessions with team members, i.e., Senior Leadership Team and Extended Leadership Team


9-47201033000000

Engagement with advisory groups, i.e., student, parent/family, and teacher

Administration of the Comprehensive Needs
Assessment (CNA) – **February**12th

```
Err L. r , E . .,
Su r t t
```






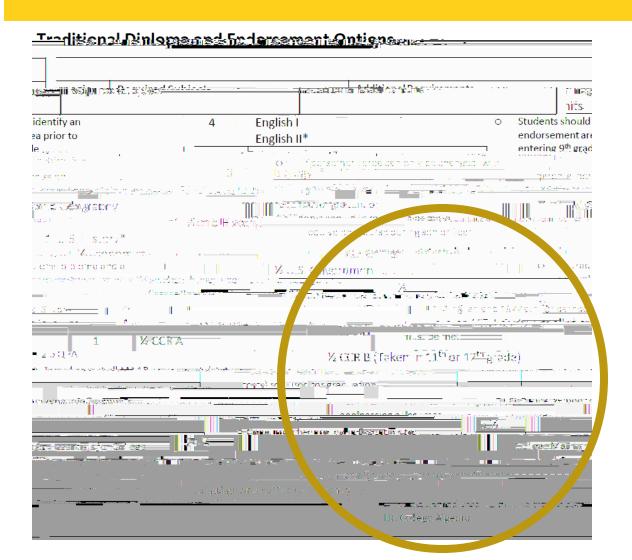
Aaliyah Price
Callaway High School
Student School Board Representative

- For early release, students must meet College and Career Readiness benchmarks of 17 in English and 19 in Math on the ACT sub-score OR earn a Silver level on the ACT WorkKeys suite of assessments.
- There are additional requirements for students who do not meet the benchmarks to qualify for early release, excluding those enrolled in credit-bearing work-based learning.





Additional time to get to school	Students still late/tardy
Helps with tardiness	Qualified students may not have transportation
Helps with class size	
Assist with raising ADA (Average Daily Attendance)	
Added incentive for responsible students.	















 Consider revising the current policy to include the option of late arrival for students.



JPS Vision and Mission

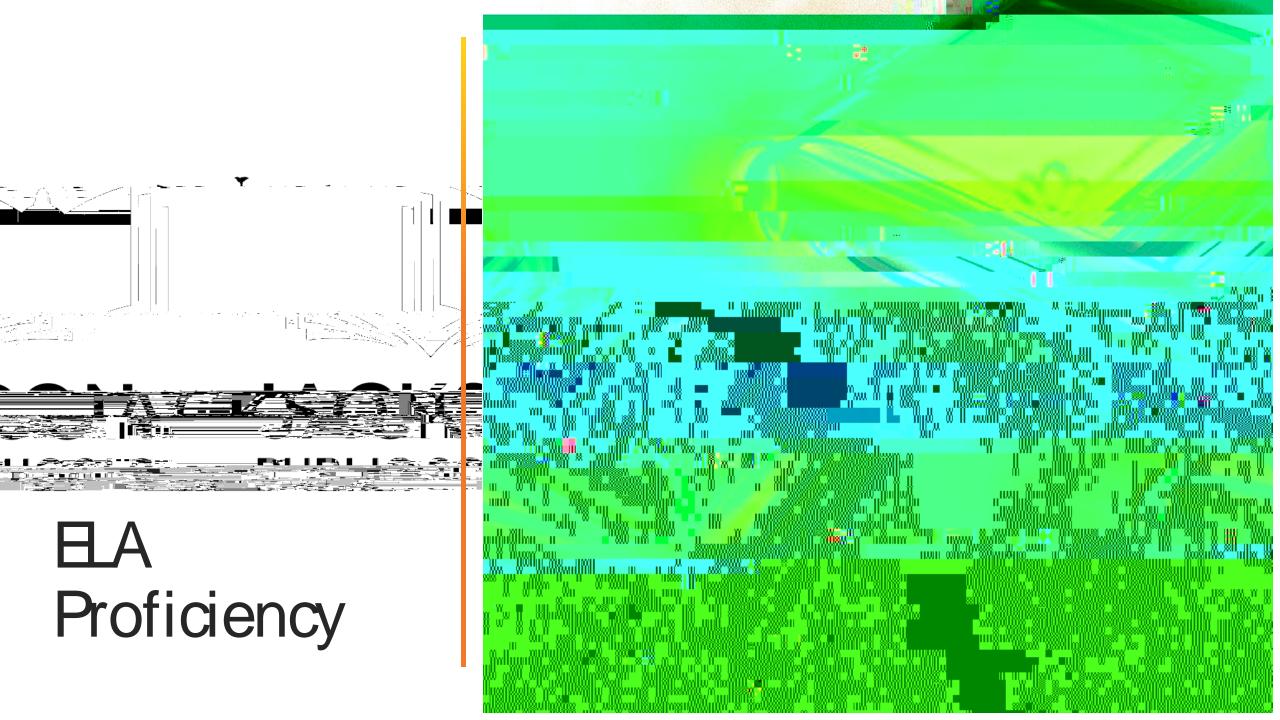
Our *vision* is to prepare scholars to achieve globally, to contribute locally, and to be fulfilled individually.


Our mission is to



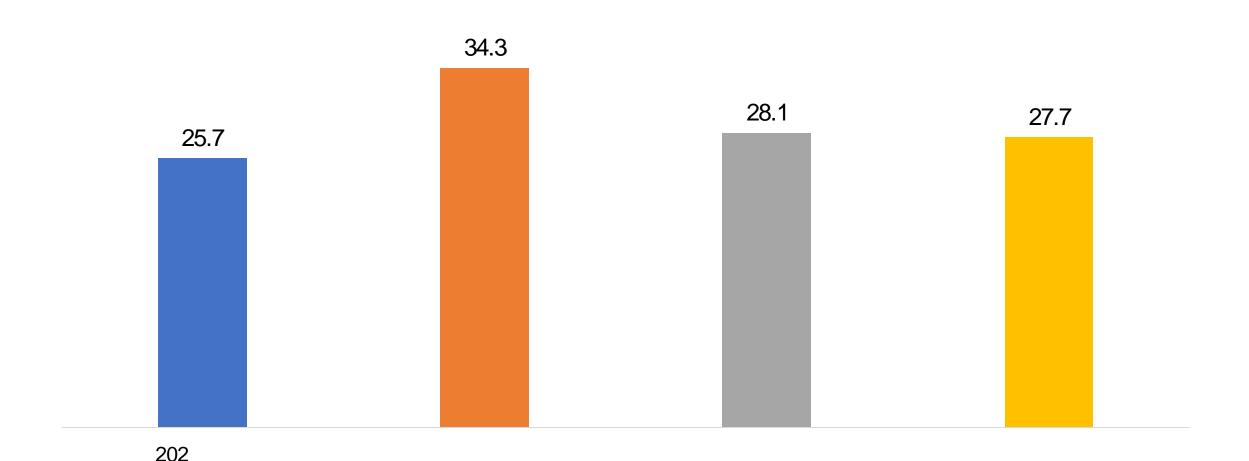
S






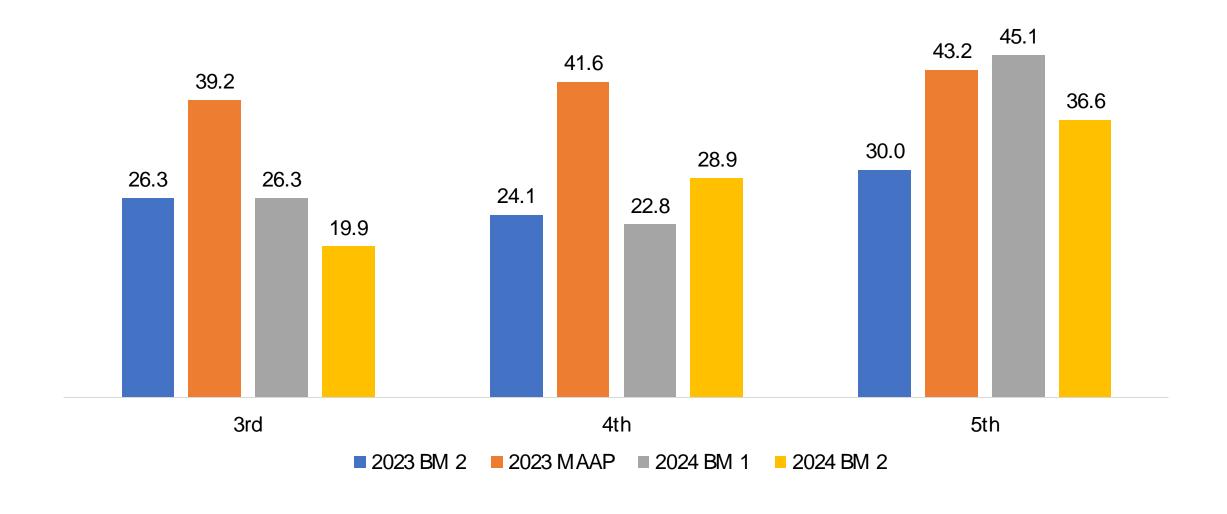


Overall (ELA) Proficiency 2022 2024 Benchmark Assessment Results

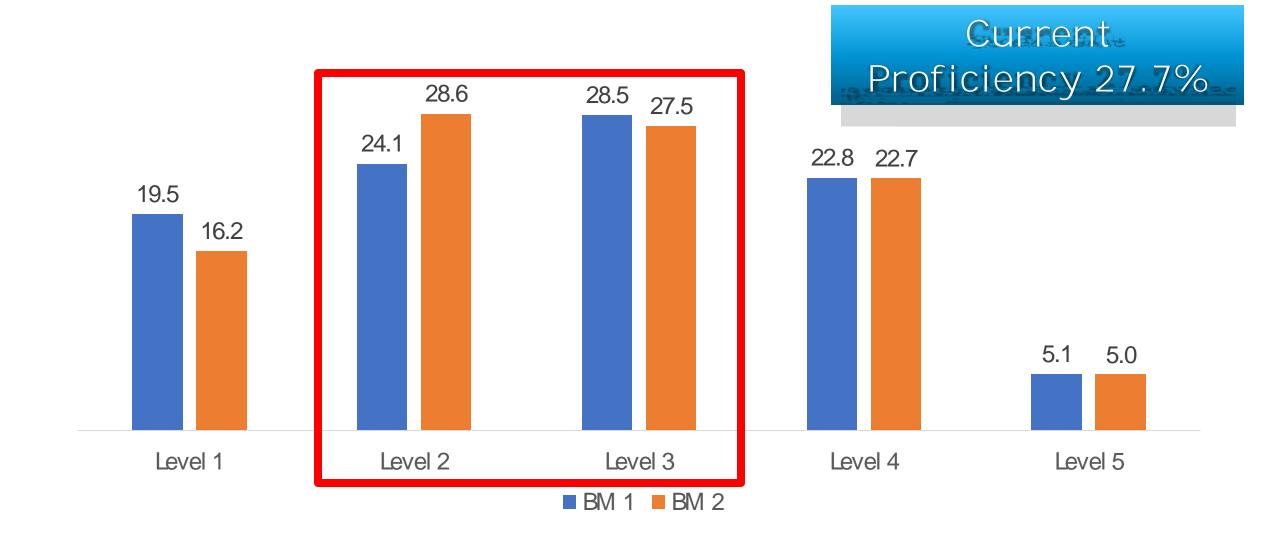


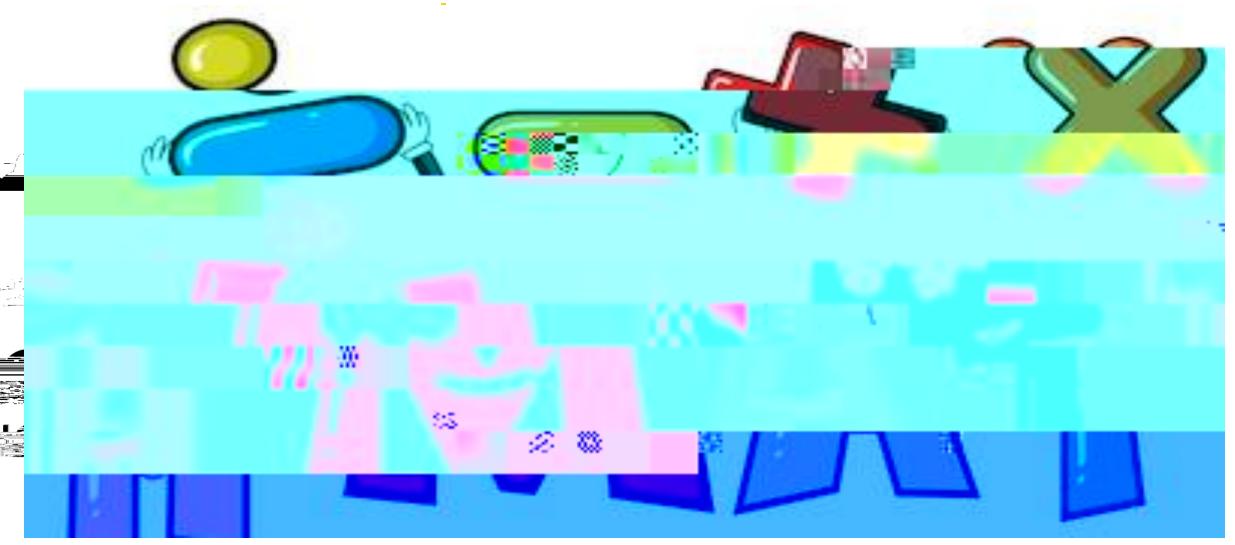


ELEMENTARY Benchmark (ELA) 2022 2024



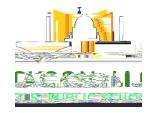
ELA Performance Levels 1 - 5



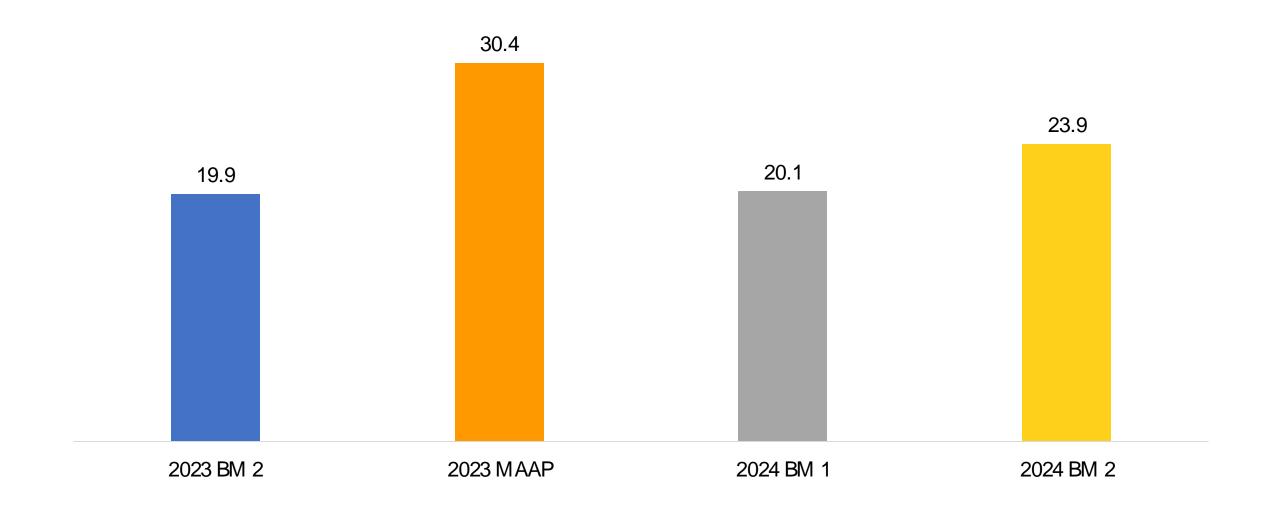


PROFICE



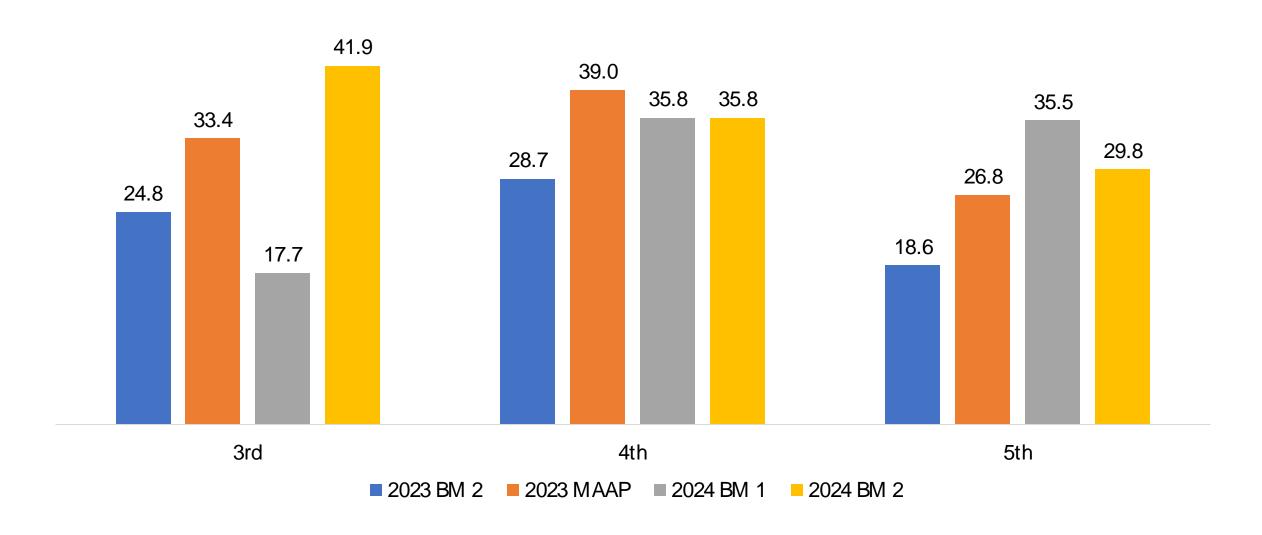


Overall (Math) Proficiency 2022 2024



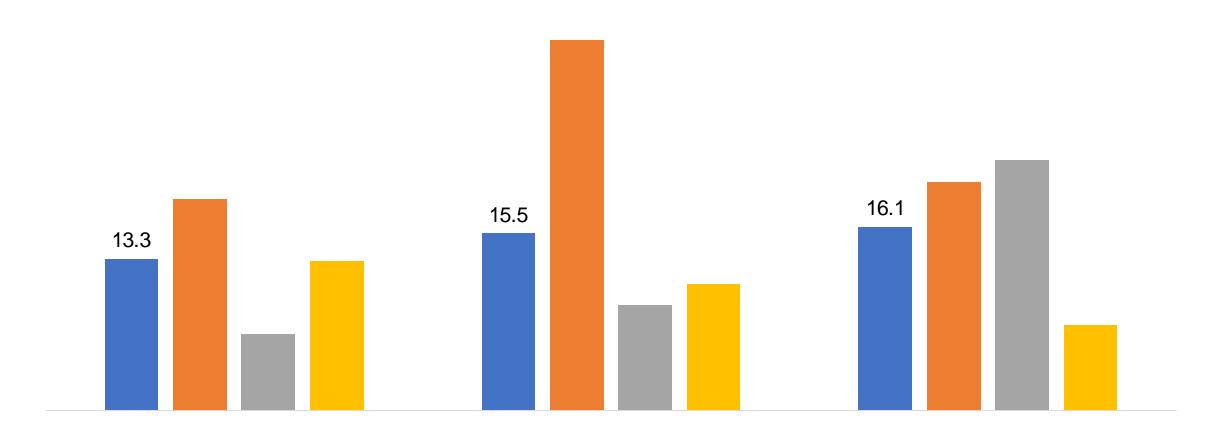


Hementary Benchmark (Math) 2022 2024

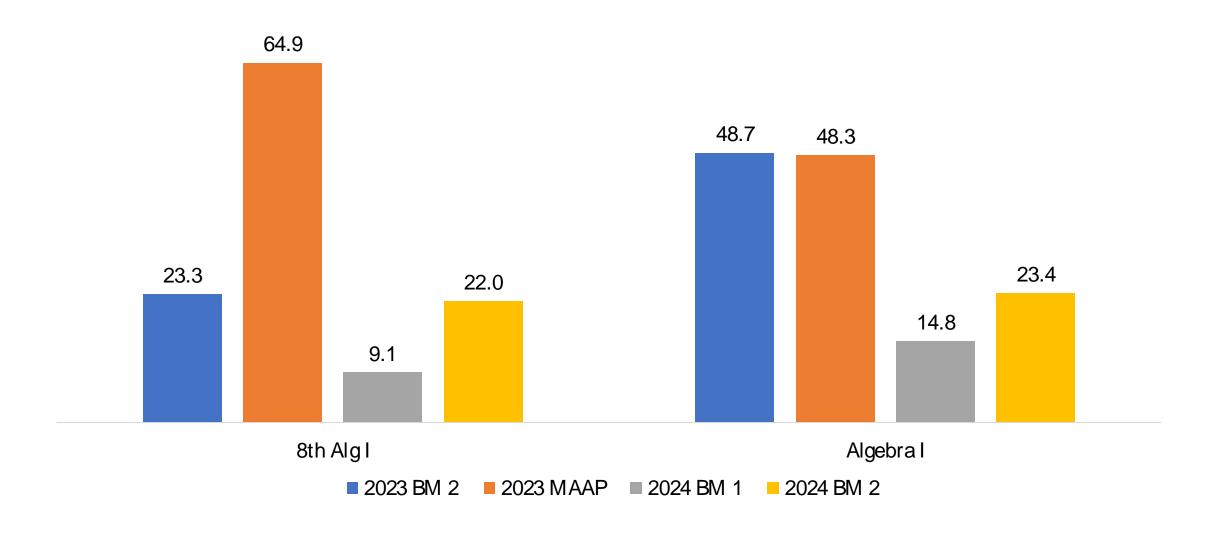


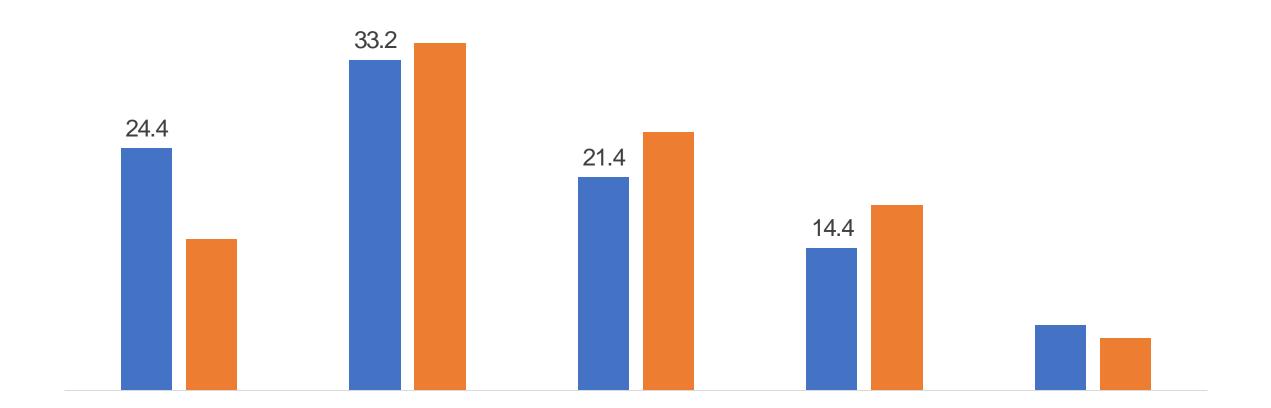


Secondary Benchmark (MATH) 2022 2024



Secondary Benchmark (MATH) 2022 2024

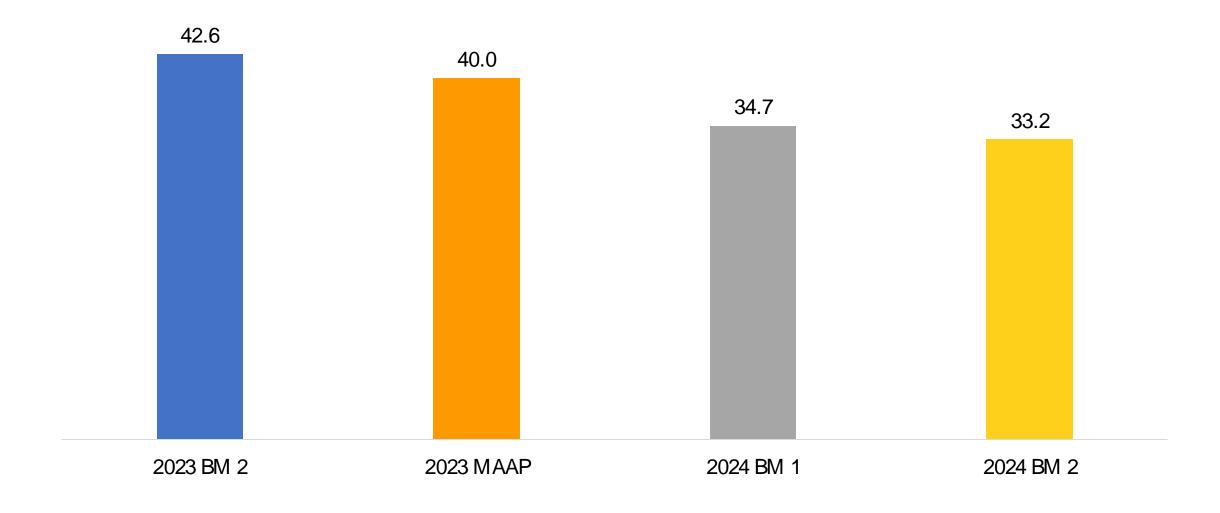






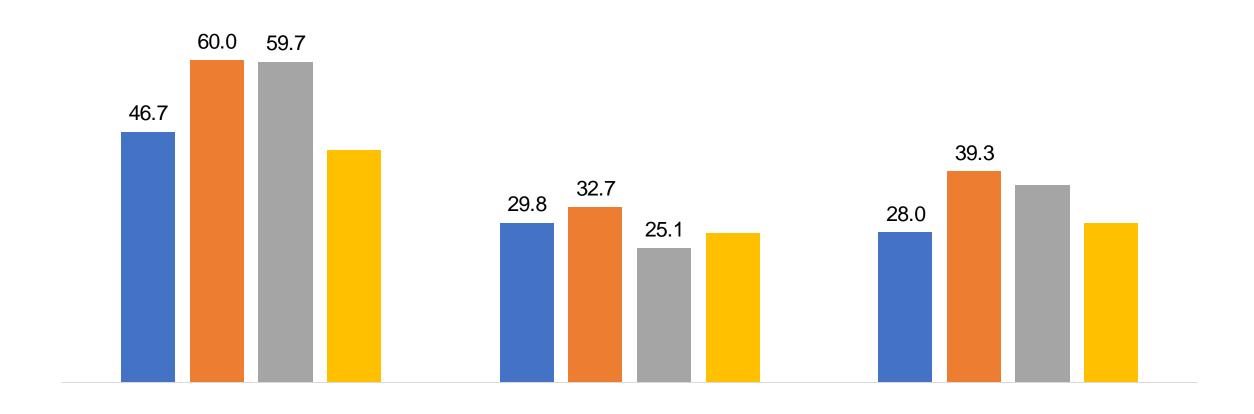



Overall Benchmark (Science) 2022 2024





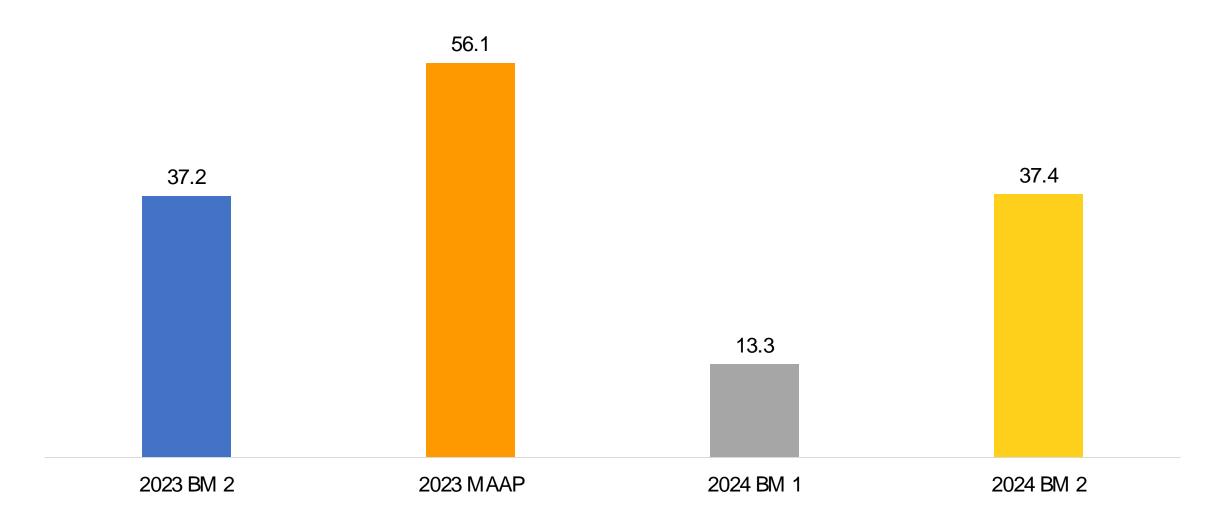
BENCHMARK (SCIENCE) 2022 2024



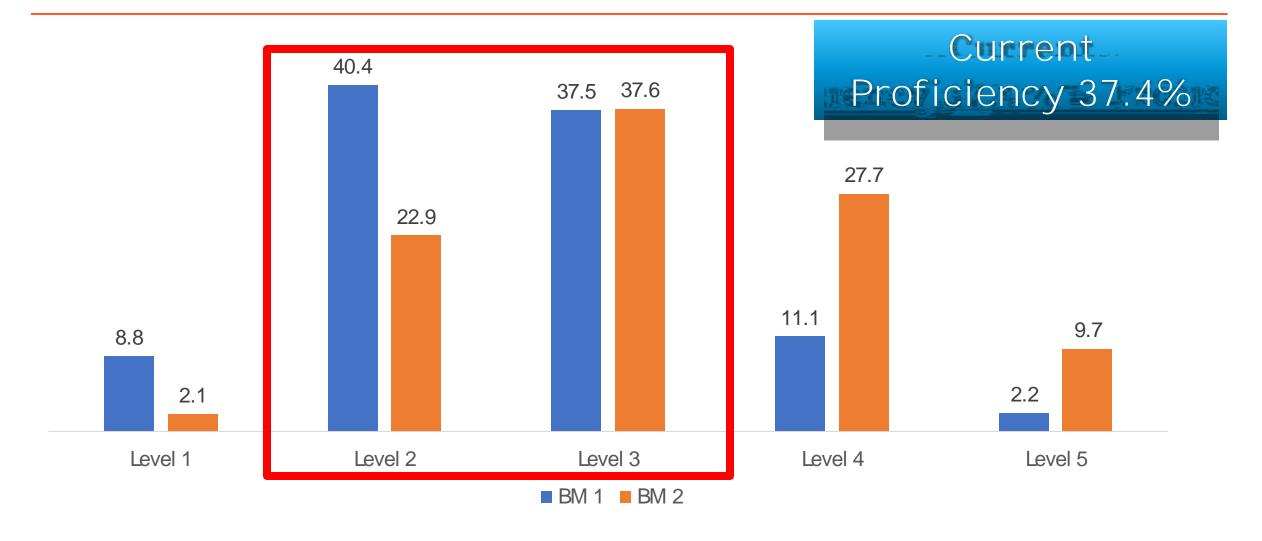





USHISTORY PROFIDENCY 2022 2024



USHistory Performance Levels 1 - 5









Benchmark 2 ENGLISH Overall Proficiency Rates BM 2 vs BM 2

Overall ENGLISH Proficient and Advanced (PL4 & 5) with Rate of Change

School	2024 BM 2	Rate of Change	School	2024 BM 2	Rate of Change
Wells Apac School	88.2	20.6	Smith Elementary School	15.0	9.3
McWillie Elementary School	74.2	15.0	Walton Elementary School	19.2	8.1
Kirksey Middle School	31.3	12.1	Blackburn Middle School	17.1	7.6
Jim Hill High School	38.4	11.4	Casey Elementary School	51.4	7.2
Northwest Middle School	72.9	11.1	Chastain Middle School	23.7	7.2
Boyd Elementary School	19.4	10.9	Green Elementary School	37.1	6.7
Callaway High School	38.5	10.8	Isable Elementary School	20.8	6.2
Sykes Elementary School	24.8	10.5	Clausell Elementary School	32.4	6.0
Obama Elementary School	72.6	10.0	North Jackson Elementary School	31.9	5.9
Spann Elementary School	28.8	9.9	Murrah High School	43.4	5.8

Overall MATH Proficient and Advanced (PL4 & 5) with Rate of Change

School	2024 BM 2	Rate of Change	School	2024 BM 2	Rate of Change

Overall History Proficient and Advanced (PL4 & 5) with Rate of Change

School	2024 BM 2	Rate of Change	School	2024 BM 2	Rate of Change
Forest Hill High School	33.8	13.6			
Jim Hill High School	41.1	7.8			
Wingfield High School	27.8	3.4			
Callaway High School	42.4	-0.2			
Provine High School	23.0	-4.3			
Murrah High School					



NEXT STEPS

Ensure adequate time for diagnosing, practicing, and re-evaluating the standards to achieve mastery.

Offer targeted professional development sessions for teachers facing challenges, concentrating on enhancing instructional strategies.

Closely monitor the progress of the district's lowest-performing students to ensure the advancement of all scholars.

Establish dedicated time during data meetings to discuss strategies tailored to address the unique needs of different student subgroups.

Encourage the teacher to allow students to take the time to discuss errors ("Chat the Error") as a means to enhance their understanding of standards or assessment items.

NEXT STEPS

Conduct professional development sessions aimed at aligning assessment, teaching, and curriculum for teachers to enhance their instructional practices

- Is the assessment item aligned with the learning standards and objectives?
- What part of the standard does this assessment item address?
- What instructional strategies will ensure mastery of the item/standard?
- How well do the instructional strategies align with the assessment item used in the classroom?
- What misconceptions should we anticipate based on the distractors?
- Is the overall assessment, instructional strategies, and difficulty level consistent with MDE's text complexity and blueprint guidelines?

Thank you






Item VII: Information Only Items:

- A. Student Board Presentation (Callaway High School) Laketia Marshall-Thomas, Assistant Superintendent, High School Division
- B. Benchmark II Data Updates LaToya B. Blackshear, Director of Planning and Evaluation
- C. Enrollment Updates Faith R. Strong, Ph.D., Director of Data Management and Enrollment Services | Office of Data and Accountability
- D. Review of Agreement between Grand Canyon University and the Jackson Public School District (JPSD) William M. Merritt, IV, Ed.D., Chief of Staff





Enrollment Updates

February 6, 2024 Office of Enrollment Services

Vision, Mission & Core Values



Goals of the Presentation

³ Discuss enrollment data from ten years ago to the present based on Month 1 enrollment

3 Discuss what contributed to the increase in PreK enrollment

3




Significance of Month 1

³ Official enrollment counts are based on students enrolled in the district before October 1st and reported to MDE during the Month 1 transmission.

Month 1 (August & September)*MSIS Ownership


3 District Funding for the upcoming year







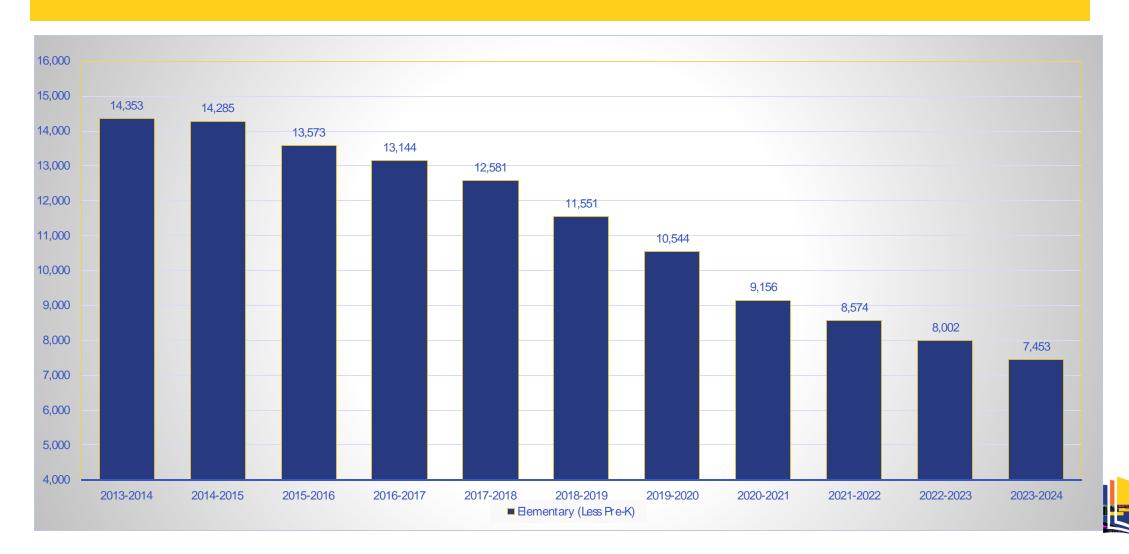
Month 1 Enrollment Comparison








Bementary Division

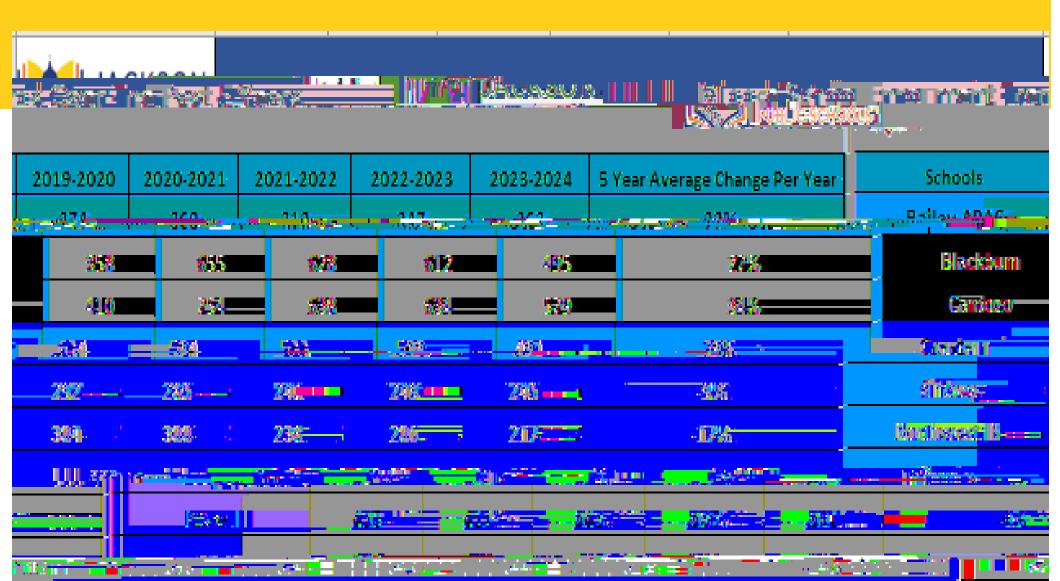














High School Division





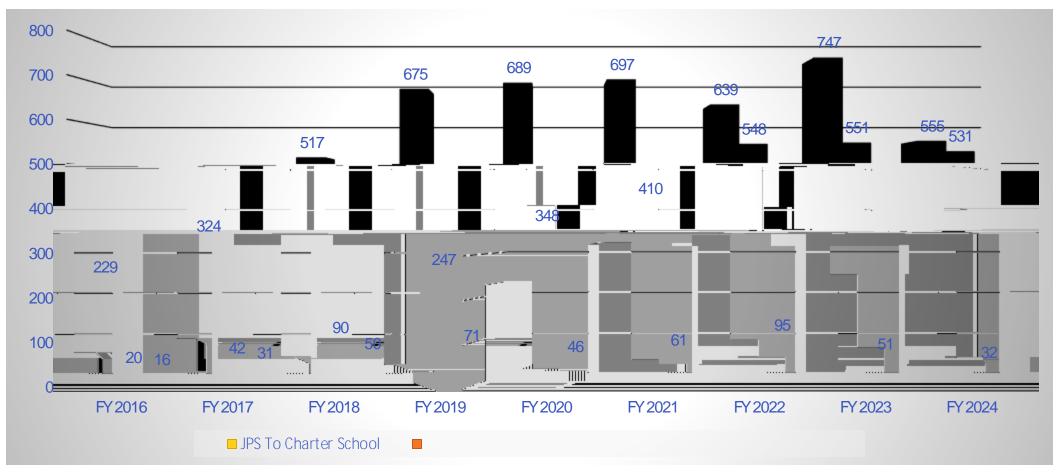


Transfers to Charter Schools

	15-16	16-17	17-18	18-19	19-20	20-21	21-22	22-23	23-24
JPS To Charter School	229	324	517	675	689	697	639	747	555
Charter School To JPS	20	42	90	247	348	410	548	551	531
Charter School To JPS High	0	0	0	58	148	279	317	294	317
Charter School To JPS Middle	0	15	53	117	134	63	122	136	105
Charter School To JPS Bementary	20	27	37	72	66	68	109	121	109
Charter School To JPS after Sept 30	16	31	50	71	46	61	95	51	32

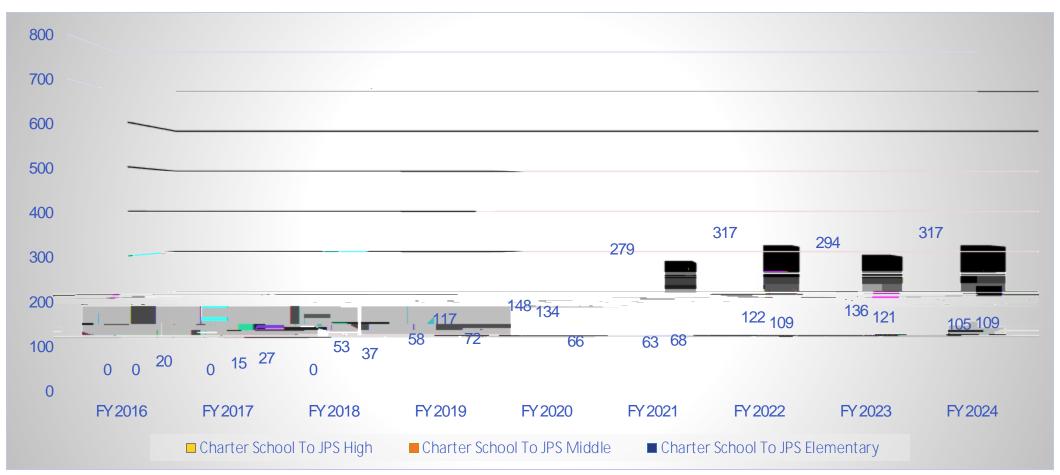


Charter Transfer Trends





Charter to JPS by Division





End of Year Comparison to Month 1





Enrollment Takeaways

- Over the past 10 years, JPS has seen a significant decline in enrollment.
 41% (11,887 students)
- ³ There has been an increase in Pre-K enrollment due to the District being awarded the Early Learning Collaborative Grant in 2021-2022.
- ³ Significant Decrease: Elementary Division 48% decline (6,900 students)
- ³ Charter to JPS Enrollment High School Division (No Charter Schools for 9-12)
- ³ BOY/EOY Comparison (Average enrollment change -98 students)




Item VII: Information Only Items:

A. Student Board Presentation (Callaway High School) - Laketia Marshall



t V r t / t s

- A. Approval of Agreement between Jackson State University (JSU) School of Social Work and the Jackson Public School District (JPSD) William M. Merritt, IV, Ed.D., Chief of Staff
- B. Approval of Agreement between MSD of Decatur Township (Leaders Connect) and the Jackson Public School District (JPSD) William M. Merritt, IV, Ed.D., Chief of Staff
- C. Approval of RFP Rebid 2023-15 (11-14-23) between Edmentum and the Jackson Public School District (JPSD) for Middle School Math Tutorials Outcome Based Contracting Chinelo Bosah Evans, Ed.D., Assistant Superintendent | Middle School Division
- D. Approval of the 16th Section Assignment and Assumption between Jackson Public School District, Battlefield Properties, LLC and Jackson Resource Center Earl Burke, Chief Operations Officer
- E. Approval of Emergency Closure of Schools and District Offices Due to Winter Weather, State of Emergency, and of Providing Administrative Leave with Pay for All Employees Earl Burke, Chief Operations Officer



t s t t s Earl Burke, Chief Operations Officer

- A. Approval to Accept Donations from Various Donors
- B. Approval of Various Disbursements from Accounts Payable and Activity Funds



t s t t s r

A. Approval of Various Policies for Amendment: BBBCB – School Board Member Visits to Schools, GADE – Sick Days, and GBEL – Computer Usage: Data and Security - Larrissa C. Harris, General Counsel



t s t s rs

A. Approval of Personnel Matters S u r Ly s



t - s r t t H Ex ut v S ss ur t

